# UNCTAD

MONOGRAPHS ON PORT MANAGEMENT

MONOGRAPH No.3

STEPS TO EFFECTIVE EQUIPMENT MAINTENANCE



UNITED NATIONS 1983

Original: ENGLISH ARABIC, ENGLISH, FRENCH, SPANISH ONLY

#### UNCTAD Monographs on Port Management

A series of monographs prepared for UNCTAD in collaboration with the International Association of Ports and Harbors (IAPH)

Monograph No. 3

#### STEPS TO EFFECTIVE EQUIPMENT MAINTENANCE

by

Earl D. Munday, P.E. Industrial Engineer Port of Seattle

UNCTAD/SHIP/494(3) GE.84-56043

#### Other monographs in this series:

- No. 1 Changing from daywork plus overtime to two-shift working
- No. 2 Planning land use in port areas: getting the most out of port infrastructure

The views expressed in this monograph are those of the author and not necessarily those of the UNCTAD secretariat.

#### INTRODUCTION TO THE SERIES

In the ports of industrialized countries, operating systems and personnel development are based on skills acquired through experience, on emulation of other industries and on the innovation which is easily undertaken in advanced industrial environments. These means are generally lacking in developing countries and port improvements occur only after much deliberation and often through a process of trial and error. Some means is required by which ports in developing countries can acquire skills that are taken for granted in countries with a long industrial history, or can learn from the experience of others of new developments and how to meet them.

Formal training is one aspect of this, and UNCTAD has devoted considerable effort to developing and conducting port training courses and seminars for senior management and to preparing training materials to enable middlemanagement courses to be conducted by local instructors. It was felt that an additional contribution would be the availability of clearly written technical papers devoted to common problems in the management and operation of ports. The sort of text that will capture an audience in the ports of developing countries has to be directed at that very audience, and very few such texts exist today.

Following the endorsement of this proposal by the UNCTAD Committee on Shipping in its resolution 35(IX), the UNCTAD secretariat decided to seek the collaboration of the International Association of Ports and Harbors, a non-governmental organization having consultative status with UNCTAD, with a view to producing such technical papers. This series of UNCTAD Monographs on Port Management represents the results of this collaboration. It is hoped that the dissemination of the materials contained in these monographs will contribute to the development of the management skills on which the efficiency of ports in developing countries largely depends.

> Adib AL-JADIR Director SHIPPING DIVISION UNCTAD

#### FOREWORD

When UNCTAD first decided to seek the co-operation of the International Association of Ports and Harbors in producing monographs on port management, the idea was enthusiastically welcomed as a further step forward in the provision of information to managements of ports in developing countries. The preparation of monographs through the IAPH Committee on International Port Development has drawn on the resources of IAPH member ports of industrialized countries and on the willingness of ports in developed countries to record for the benefit of others the experience and lessons learnt in reaching current levels of port technology and management. In addition, valuable assistance has been given by senior management in ports of developing countries in assessing the value of the monographs at the drafting stage.

I am confident that the UNCTAD monograph series will be of value to managements of ports in developing countries in providing indicators towards decision-making for improvements, technological advance and optimum use of existing resources.

The International Association of Ports and Harbors looks forward to continued co-operation with UNCTAD in the preparation of many more papers in the monograph series and expresses the hope that the series will fill a gap in the information currently available to port managements.

> J.K. Stuart Chairman Committee on International Port Development TAPH

IAPH

STEPS TO EFFECTIVE EQUIPMENT MAINTENANCE

#### CONTENTS

			Paragraphs
I.	BACH	GROUND INFORMATION - A brief history of maintenance	1 - 2
II.	PLAI		
	Α.	Maintenance organization	3 - 12
		1. Management	4 - 8 9 - 10
		2. Labour 3. Shift coverage	11 - 12
	Β.	Maintenance facilities and equipment	13 <b>- 1</b> 7
		1. Facilities	13 - 15
		2. Maintenance equipment	16 - 17
	С.	Equipment selection	18 - 23
		<ol> <li>Pre-arrange facilities</li> <li>Technical skill availability training</li> <li>Specifying maintainability and accessibility</li> <li>Standardization</li> <li>Parts availability</li> </ol>	18 - 19 20 21 22 23
fII.	MAII	NTENANCE CONTROLS	
	A.	Work order system	25
	Β.	Work control	26
	С.	Maintenance stores	27 - 28
	D.	Maintenance engineering	29
	E.	Other needs	30
IV.	EQU		
	A.	Preventive maintenance	31 - 40
	в.	Maintenance during operations	41
	C.	Maintenance response to equipment failures	42 - 45
	D•	Equipment modifications	46 - 48
v.	REC	ORD KEEPING	49 <b>-</b> 55
	A.	Budgets	50
	в.	Standardized coding for all equipment	51
	с.	Equipment file	52
	D.	Applications of equipment history	53 <b>- 5</b> 5
VI.	MISC	CELLANEOUS	
	A.	Safety	56
	в.	Spare parts/storekeeping	57 - 58
	с.	Contracting maintenance work	<b>59 - 6</b> 0

-

CONTENTS (continued)

VII. Appendix

- Exhibit No. 1. General supervision organization chart
  - 2. Craft/equipment type/general supervision organization chart
  - 3. Format for spare parts list
  - 4. Work request form
  - 5. Maintenance service order (MSO) and MSO instructions
  - 6. Job assignment form
  - 7. Budget spread sheet
  - 8. Budget/actual recapitulation
  - 9. Stores record card
  - 10. Stores transfer/requisition form (STR) and STR instructions
  - 11. Vehicle fuel report form
  - 12. Tank fuel usage form
  - 13. Equipment failure report form
  - 14. MSO summary by location
  - 15. MSO summary by equipment number
  - 16. Equipment meter reading card
  - 17. Preventive maintenance instructions: 50-hour service
  - 18. Preventive maintenance instructions: 2400-hour service
  - 19. Preventive maintenance service order
  - 20. Start-up/shut-down record form
  - 21. Equipment data and parts form
  - 22. Equipment capacities and other data form
  - 23. Lubrication recommendations
  - 24. Vehicle history form
  - 25. Maintenance management system form

## STEPS TO EFFECTIVE EQUIPMENT MAINTENANCE

- 1 -



#### STEPS TO EFFECTIVE EQUIPMENT MAINTENANCE

#### I. BACKGROUND INFORMATION

#### A brief history of maintenance

1. Maintenance probably started out as a need to fix a machine when it broke down. The repairs were probably performed by the operator of the machine. Operatorperformed repairs made sense in a way because the operator was the first to know of the failure, he was probably aware of changes which might lead to failure (such as different engine noises, exhaust changes, etc.), and he was the most familiar with how the equipment operated and should operate. As times progressed, however, equipment has become much more complex, and downtime has become more critical.

2. In the present days, it takes many special skills, tools, equipment, and material to repair equipment. The typical operator does not have these skills, and it is not cost effective to pay a skilled mechanic to operate one piece of equipment. This modern complexity has brought about the need for the trained operation, maintenance, and repair craftsman. Along with this craftsman, the support tools, facilities, equipment, parts, and supervision are needed to enable him to make good use of his time. Therefore, the first step in performing effective equipment maintenance is establishing an effective maintenance operating plan.

II. PLANNING FOR THE EQUIPMENT MAINTENANCE FUNCTION

#### A. Maintenance organization

3. The maintenance organization can be very complex or very simple depending on the amount and type of equipment to be maintained. Facility maintenance should be performed by the same organization as equipment maintenance so that common skills may be shared. Union agreements (if any), precedents, and jurisdictions are a consideration also.

#### 1. Management

4. There should be one person in charge of the maintenance operation, both equipment and facilities. This person should report to the head of the operating department so that conflicts of interest do not occur within the organization. Reporting directly to the maintenance manager (the person in charge of maintenance) should be an equipment manager and a facilities manager. Under the equipment and facilities manager, the supervision could be handled in many ways.

5. One method would be to have individual supervisors responsible for specific skills (i.e., one supervisor for equipment electrical, one for equipment mechanical, one for facilities mechanical, etc.). The advantage of this method is that the supervisors can then be skilled in a specific type of work and the craftsmen can more easily be promoted into the supervisory positions.

6. Another method would be to have individual supervisors responsible for specific areas or types (i.e., one supervisor for lift trucks, one for cranes, one for Terminals 8, 10, 15, one for the main office, etc.). The advantage of this system is that the responsibility for specific areas can be held by one person. The biggest disadvantage of these two methods is that, if operations are performed on

multi-shifts or seven days per week, the responsibility is diluted and actual control during periods when a particular supervisor is off is poor. Also, co-ordination of work tends to be poor between crafts and areas of responsibility.

7. A third method would be to have each supervisor responsible for all skills and areas during the time period that that supervisor is working. (1) \*/ The biggest advantage of this method is that during the supervisor's work shift there are no conflicts within the operations as far as priorities or responsibilities. There are two drawbacks with this method. They are: the supervisor has to be a "jack of all trades" - he has to know a little about every craft - and he loses control of any carryover work from one shift to another. If there are any failures or other problems on his shift, it can always be blamed on "the other shift(s)".

8. The particular maintenance management method used will be determined largely by the size of the maintenance operation. For very small operations, the equipment and facilities management might be eliminated and the supervisors might report directly to the maintenance manager. On very large operations, there might be two, or even all three, methods of supervision used - the first two for maintenance and the third for operational/emergency repairs. (2)

#### 2. Labour

9. The first level of the maintenance operation consists of the craftsmen themselves. These craftsmen must be provided with the proper tools, equipment, parts, and direction. No matter what size the operation, there should be specialists available, either on site or on call, in several areas. These specialists are electric (equipment and facilities), mechanical (diesel and gasoline), machinist, welder, plumber and painter. Some of these skills can be combined, but the skills must be available in at least one person to advise and direct repairs. The more people available with the various skills, the smoother the operation will run and the less critical each individual will become.


10. In addition to the required minimum amount of specialists, a number of craftsmen are needed for routine-type work. The number and skills of these craftsmen vary greatly depending on the size, type, and shift coverage of the operation. For safety and efficiency considerations, there should always be consideration given to providing at least two individuals available on each work site. There are many maintenance functions which are only possible, or are much easier, with two people. There is also the problem of accidents, which with only one person on site could cause disastrous consequences. The requirement of two people is especially important when considering coverage on various shifts.

#### 3. Shift coverage

11. Shift coverage requirements vary depending on the utilization of the Port's facilities and the amount of control which the Port has when its facilities are used. If utilization is high, then multiple shift, split work week scheduling will probably have to be used in order to maintain equipment during non-cargo-handling shifts. In some instances where there are no non-cargo-handling shifts, the maintenance forces must be ready for any possible available time. Judicial use of overtime is also a consideration. During actual cargo operation, the maintenance organization should always have at least one person at work (only one is required because safety factors can be covered by the equipment operator).

\*/ Numbers in brackets refer to exhibits in the appendix.

- 3 --



Repairs/fabrication at maintenance facility

Depending on the amount of equipment in use, adequate manpower should be available, or on call, to handle multiple failures. The specialists do not necessarily have to be on site, but they should be on call for serious failures. There should be at least one member of maintenance management on call at all times for emergency decisions.

12. Administration of maintenance functions and records can be accomplished on a normal five-day, eight-hour shift. There should be at least one person responsible for maintaining records. These records include maintenance histories, failure histories, operating histories, labour statistics, and day-to-day messages. There is also a requirement for someone to handle parts and small tool supply. This person must be responsible for ordering, dispensing, and controlling these items. Most modern equipment repairs need an extensive supply of spares, so this job can be very demanding and can involve a lot of financial responsibility. These record-keeping and stores functions vary widely in the number of personnel required, depending on the size of operations and the number and locations of maintenance facilities.

#### B. Maintenance facilities and equipment

#### 1. Facilities


13. There should be one central location for the major maintenance facility. This location should be off the terminal, but nearby. The reason why it should be off the terminal is that most terminal space is much too valuable for non-shiploading uses. This main facility should have a central stores area, fixed maintenance equipment, office areas, and a parking area for maintenance vehicles. Whenever possible, all major repairs and preventive maintenance services should be performed at this facility. This does not exclude the establishment of minor field facilities however.

14. At each terminal (or contingent group of terminals) consideration should be given to having a <u>small</u> field facility. This facility should have a few spare parts and necessary pieces of maintenance equipment, such as a spare container beam, a forklift (to move beam), a drum of oil, etc. This facility could be a lockable 20-foot container, a small fenced yard or, if inclement weather is common, possibly a covered area. The type of repairs made in or around this facility are mainly minor repairs or minor preventive maintenance services.


15. Failure repair and servicing for rail-mounted equipment, such as dock cranes, require mobile facilities. Good vehicles for this are service body-equipped trucks or vans containing a workbench, a few spare parts, a ladder, small power tools, a welding outfit, and any necessary blueprints or manuals. These mobile facilities can go to the scene of the failure and repair it on the spot. A special truck equipped with oil, grease, and pressure equipment to supply the lubricants to the area needed is an excellent vehicle for preventive maintenance servicing. Smaller equipment should be serviced and repaired at a facility designed for efficiency and quality of work, but large equipment must be repaired in the field. Minor repairs/services could also be done on small equipment in the field.

#### 2. Maintenance equipment

16. Requirements for fixed maintenance equipment include items such as hydraulic lifts, overhead hoists, metal-working machines for part fabrication, etc. Smaller, semi-portable equipment includes air compressors, lube equipment, bench presses, etc. In order to handle the technology of today's cargo handling equipment, a further need exists for a hydraulics "clean room" and an electronics test room.



Breakbulk ship at work with 50 ton level luffing crane at standby



Toppick lift truck at work

17. Some mobile specialty equipment is also required. Possible choices are a high lift boom truck (light changes, painting); a mobile platform; dieselpowered mobile generator (for power failures); air compressor (for painting and driving air-powered tools); etc. This type of equipment, if readily available, could even be rented from nearby communities.

#### C. Equipment selection

#### 1. Prearrange facilities

18. The last, but by no means least, area of support required for maintenance planning is the selection of cargo handling equipment. Most ports will already have equipment on hand, but they must eventually replace that equipment, and if they are changing modes (say breakbulk to containers), they will be purchasing additional or new types of equipment. However, before the equipment is actually ordered, some thought must be given to the maintenance of that particular piece/ type of equipment.

19. Some type of facility or area must be prepared for this new or additional maintenance. New maintenance tools, equipment, shop layout, or training might be required. These items must be identified prior to the equipment being ordered, and they must be scheduled to be available, on site, prior to the equipment being delivered. The salespeople for the new equipment will be able to supply you with the needs of the equipment and should be able to assist you in planning your facilities and staff to meet those needs.

#### 2. Technical skill availability training

20. The staffing needs for the new equipment include not only the manpower needed but also the particular skills required of that manpower. The manufacturer of the equipment will probably have training capabilities for maintenance of their particular type of equipment. If your prospective purchase is small, then your people would probably have to attend the training at their location, however, if you are making a major purchase, then you could require the manufacturer or sales agency to train your people at your facility.

#### 3. Specifying maintainability and accessibility

21. When the specifications are written or the purchase decisions are made, a major criteria should be the maintainability of that equipment. Maintainability not only includes the capability of being maintained, but also the willingness of the supplier to furnish necessary operation and maintenance manuals. Other factors relating to maintainability are whether other units of equipment are on hand of similar design, whether parts are interchangeable with existing equipment, whether parts are readily available in the area, and whether the required skills are available to properly maintain the equipment.

#### 4. Standardization

22. For those ports which have the option of doing so, it would be advantageous to specify particular makes and models of equipment so that many parts will be interchangeable and the craftsmen will be thoroughly familiar with the equipment. The problem with this type of purchase policy is that the port may become locked into a particular manufacturer of equipment. The dealer/manufacturer may begin giving poor service at high prices. If the port deals with the lowest bidder (keeping in mind life cycle costs), the costs will be kept down, but the varieties of equipment will proliferate. One way to get the best of both policies is to order a large quantity of the required equipment so that additional purchases will not have to be made in the near future. Another way to reduce the onemanufacturer problem and still keep proliferation within bounds is to specify particular components within the equipment, such as a particular brand and size of diesel engine, or a particular make of control system. The desirability of standardizing wherever possible cannot be stressed enough due to cost (spare parts) and operational (maintenance and repair) savings to be realized by having minimal variety.

#### 5. Parts availability

23. It is usually a good idea to require parts availability either locally or deliverable within a specified time (such as 48 hours). A list of recommended spare parts and special tools should be required from the vendor as part of the equipment sale offer. The price of these items should also be included. (3) The required/desired spares should then be purchased with the equipment so that they will be available as soon as the equipment is placed into service. Also, the provision of manuals must be mandatory. Sometimes equipment can be purchased with the first year's maintenance or repair included. If this occurs, your craftsmen can receive on-the-job training by working with the seller's craftsmen.

#### **III. MAINTENANCE CONTROLS**

24. It is necessary to create order out of chaos, to have control over the maintenance actions. These controls, of necessity, take the form of paperwork systems and scheduled follow-up. The first of these control systems is the work order system.

#### A. Work order system

25. The work order system consists of logging and assigning all jobs with a specific number. (4, 5) These numbers are then used to initiate work assignment follow-up and status reporting and for history reference. (6) The follow-up will include a determination of the work actually completed, and at a later date, the effect the completed work had on operations. The logged history can also be used to determine past over-all performance and the performance of specific groups or individuals. It is also important to know how long it takes to perform various services, what materials or parts work best for servicing, and the time between issuance of the work order and the actual start of the work. Jobs which are written but never completed should also be noted. This logging is also essential for legal reasons, such as recourse to injury lawsuits or claims of negligence. The logged work orders are also the basis of future planning and allow customer information and job status.

#### B. Work control

26. Prior to the beginning of each year, an annual work plan should be made for the coming year. This plan should include budgeted dollars, (7) manhours, and parts' costs by location for predicted work. A physical inspection of all equipment should be performed prior to developing this plan to determine what major projects need to be done (such as painting, tyre replacement, rail or paving replacement, etc.). When the annual work plan is complete, it should identify costs for each type of equipment for each location. Then, throughout the year, the actual costs can be compared to those budgeted costs (8) to judge performance and the adaptations needed for the year-after budget.

#### C. <u>Maintenance</u> stores

27. A great deal of money is usually invested in parts and supplies and therefore a good record system is needed. This involves inventory control with maximums and minimums (reorder time and quantity), sources and methods of procurement, and usages of parts. (9) It is also necessary to have a method for initiating/ controlling withdrawals from stores and recording where that withdrawal went. (10) The stock should be identified by type of equipment to which it applies, by date of purchase, length of time on the shelf and turnover rate, and by the cost of the stock. Specialized tools and portable repair equipment should also be stocked and controlled by stores personnel. There should be an established plan for procuring parts on an emergency basis. This plan would include a source of supply and a line of credit (or readily available cash). Sometimes parts must be manufactured due to suppliers going out of business or repair parts being non-existent, sometimes without even drawings existing.

28. Fuel disbursement/ordering should also be controlled by stores personnel. Forms must be devised to control the fuel going into the individual vehicles, (11) as well as fuel going into and out of the central tank. (12) It is best if all small vehicles fuel from a central tank (near your main stores area). However, larger equipment must be fuelled on site. For this on-site fuelling, a tank truck or trailer is essential. Sometimes it might be more cost effective to have a fuel sales agency deliver the fuel directly to the equipment tanks. The main areas of concern here are that you get all the fuel you pay for and the agency insures the availability of delivery whenever you need it - even if required at odd hours, on short notice, or on weekends.

#### D. Maintenance engineering

29. An essential part of the maintenance control function is technical evaluation of the equipment. For this function, the services of at least one (and possibly several specialized) maintenance engineer(s) is required. This person would conduct failure analysis based on work order logs, failure reports, (13) and special testing. He would audit or specify all major purchases for maintainability, interchangeability of parts, and performance characteristics. This engineer would also develop training programmes for the maintenance personnel and would develop the preventive maintenance instructions and schedules.

#### E. Other needs

30. Other methods of control are desirable, but are not necessarily required. One is a radio contact system so that the people can be contacted in the field. A radio contact system can be essential in a widespread operation. Portable radios are somewhat better than vehicle-mounted radios because of the greater flexibility of the portable device. Computer control for the various record-keeping functions is desirable also. A modern mini-computer is relatively inexpensive and does not require a great deal of expertise to operate. It can be used to collect the data and then retrieve it at will in any sort of pattern required. (14, 15) Real time computer systems are still in their infancy, but they show great potential for control and analysis of equipment.

#### IV. EQUIPMENT MAINTENANCE

#### A. Preventive maintenance (PM)


31. At one time, people used to repair equipment only when it broke down. The problem with this philosophy was that the equipment could not be depended upon, and in the modern day, when lost time has a large financial impact, dependability is becoming more and more important. Most organizations currently believe in preventive maintenance.

32. There are some drawbacks to preventive maintenance however. Much time is spent on this maintenance and sometimes the results of this time spent are not very obvious. Extra hours of run time are put on equipment just testing and servicing it. Sometimes parts can be overserviced - such as overlubricating bearings or tightening and loosening fittings excessively - causing premature failure or other related failure. If the equipment is not used often, keeping it in a state of constant readiness may cause costs to exceed revenues.


33. However, the advantages of a preventive maintenance system far outweigh the disadvantages for most situations. Knowledge that a piece of equipment has been recently serviced and therefore will probably not fail is of great benefit. Establishment of customer goodwill by having dependable equipment is also important. In some instances, where the port is directly liable for lost time penalties, a cost avoidance can actually be realized. Regular preventive maintenance can also safeguard equipment users from negligence claims in case of injury caused by failure. The amount of emphasis to be put on preventive maintenance depends greatly on the operating philosophy and image desired by the particular port authority. A typical scenario plans for 70 per cent of labour to be expended on preventive maintenance.

34. The manufacturer's recommendations are a good starting point to prepare a preventive maintenance procedure. It must be kept in mind that the manufacturer does not have to pay for the preventive maintenance (PM), so it is in his best interest to recommend excessive PMs. This causes the equipment to last longer and enhances the reputation of the manufacturer. Failure to follow the PM recommendations also supplies the manufacturer with an excuse if the equipment fails. In many instances, the manufacturer also specifies PMs to cover worst-case conditions, while your actual operating conditions must be just a starting point. With this starting point as a base, specific PMs can be prescribed for your particular usage, for the skill level of your maintenance people, for the required reliability, for the extent of your maintenance tooling, and for the desired cost vs. revenue factor.

35. The PM will be initially set up and later revised on the basis of common sense and experience. For high usage equipment, the PM should be triggered by an hour meter, such as every 50 hours, 200 hours, 600 hours, etc. For low usage equipment, the PM should be triggered by the calendar, i.e. monthly, quarterly, yearly, etc. All metered jobs should also have at least one calendar PM so that if usage suddenly drops off on a particular piece of equipment, periodic checks will still occur. The equipment operating hours will have to be collected periodically, of course, to trigger the issuance of the scheduled PM. (16)



Rubber tire yard cranes being assembled



Rubber tire yard crane being moved

36. The low order PM (weekly, monthly, 50-hour, 200-hour, etc.) should be mainly a simple check. (17) It is designed to determine whether everything works well and to see whether there are any obvious faults at hand or developing. These low order PMs should only take two men about 1-2 hours each. If any major faults are found, they should not be corrected in the PM, but a separate work order should be written so that the time spent on the PM is not distorted. Minor repair/adjustments and other services should be accomplished within the PM; If the fault repair is not critical, it can be scheduled by the supervisor for a future time. If it is critical, the PM should be completed and then the fault corrected (but logged on the separate work order). Comments regarding condition of equipment should be written on the PM so that those comments will be filed.

37. Higher order PMs can include some routine items such as changing oils, lubrication, tune-ups, etc. (18) Still, any "unusual" faults noticed should be repaired on a separate work order. The purpose of the separate work order is to isolate unusual times so that a standard performance can be determined for the regularly scheduled PM, and also to separate routine service costs from failure repair costs for budgeting purposes.

38. Once it is decided what the PM is to encompass, then a decision must be made as to its presentation. There are two theories in this connection. One is that the PM should be very detailed. This theory is often practised by the military and aircraft industries where reliability is essential to the saving of lives. The other theory is to make the PM fairly non-specific and rely on the skills and technical knowledge of the craftsmen to determine the specifics. The drawback to the first theory is that the craftsmen can abrogate responsibility by only doing what is specifically called for. The drawback to the second theory is that the less skilled craftsmen will not know what to do and different craftsmen will do the same PM differently. The best method for port operations is probably somewhere in between these two theories, leaning more toward the detailed procedure for high production and/or low skill levels and leaning toward less specificity for highly skilled people or low-productivity type of operations. Whatever type of presentation is decided upon the actual wording should be easily changeable so that the PM service does not become obsolete and so that misinformation can be easily corrected.

39. A compromise type of system might be a very detailed checklist to make sure everything is inspected, but very general instructions to allow the craftsmen to check the items in whatever manner they wish. (18, 19) The PM should be readily identifiable as to who performed the service to assign accountability for good and bad results.

40. The PM follow-up should provide for noting any comments, writing work orders to correct any deficiencies, and spot-checking work at random to ensure completeness. (20) The maintenance engineer should also do failure analysis related to the PM to determine whether the PM should be revised, expanded, or contracted.

#### B. Maintenance during operations

41. Another type of routine maintenance is called operational maintenance. This maintenance is often performed by the operator of the equipment; however, on larger pieces of equipment, it is sometimes performed by skilled craftsmen. This operational maintenance includes checking fluid levels and equipment condition prior to start-up and after shut-down. (20) Operational maintenance is also listening for unusual

noises, looking for signs of excessive smoke or oil leaks, judging actual performance, and making minor adjustments during operation. If the operator is an experienced, skilled, or well-trained person, he can do most of this type maintenance, but he must be given some sort of form to allow feedback to the regular maintenance craftsmen. If the operators change frequently, are unskilled, or are unreliable, then these checks should be performed by the craftsmen themselves. Often it is worthwhile to have a craftsman stand and watch a piece of equipment in action for a few hours. The craftsman can then sometimes spot potential problems developing.

#### C. Maintenance response to equipment failures

42. The most critical type of maintenance is breakdown maintenance. For high-speed equipment (such as container cranes) this downtime can be very critical. In a breakbulk operation where a ship is in port for several weeks, the loss of a few hours is incidental, but in a container operation where ships are only in port for a day or two, a few hours' loss can be a significant percentage of operation time and can also ruin schedules at other ports if the ship sailing is delayed.

43. Response time therefore becomes very critical. Fast response entails a direct cost, however, so a trade-off must be considered. The fastest response is provided if the skilled craftsmen are available during all operating times at the location of the operating equipment. This would involve additional craftsmen for each piece of equipment to cover multiple breakdowns. Slow response time would be provided by having the craftsmen at home on call as needed. A compromise would be to have a craftsman at each location with additional craftsmen on call for multiple breakdowns, or else skilled craftsmen at a central location to be dispatched as needed at the job sites. The biggest problem with the latter method is that it often requires a skilled person on the job site to determine which particular craft needs to be dispatched to repair a failure.

44. There is often a need for temporary equipment repairs. This type of repair might include such things as bypassing a safety switch, temporarily welding a connector, wiring a broken part together, etc. When repairs of this nature are planned, the aspect of employee safety must be given prime consideration. Also, any temporary repairs should be recorded into a paperwork system which will ensure follow-up and an eventual permanent repair. (5) If these temporary repairs are not followed up, they can lead to unsafe equipment, additional lost time, and a reputation for sloppy workmanship.

45. A mobile vehicle (as mentioned earlier) will usually be needed for temporary repairs. Also needed are ladders for access, welding outfits, a vise, miscellaneous nuts, bolts, fuses, etc., and any common failure items, such as light bulbs, certain switches, etc. A skilled craftsman with a thorough knowledge of the equipment can save valuable time and will know what can and what cannot be temporarily repaired.

#### D. Equipment modifications

46. The final category of maintenance falls into the area of modifications. Modifications include design improvements, safety improvements, and occasionally miscellaneous changes requested by users. 47. Before making any modifications, all of the implications should be studied. Many times an item will be modified in one area which will cause a failure in another area, or the modification might compromise the safety of another area. When the modifications are completed, all drawings relating to the area modified should be updated and any preventive maintenance instructions should be updated.

48. The recommendations for design and/or safety improvements can come from many sources, such as operators, craftsmen, supervisors, manufacturers, and other ports. The cost implications should always be considered first, however, so that funds are not spent without adequate return.

#### V. RECORDKEEPING

49. Recordkeeping is an important part of equipment maintenance. Records can show trends and progress, the time to repair/replace equipment, and reasons for failure. Recordkeeping is also essential in order to prepare valid budgets.

#### A. Budgets

50. A maintenance budget should be established in order to provide a yardstick against which to measure the results of subsequent actions. The budget should be based on past performance modified for future expected usage, inflation, major expenditures, and goals. The budget may have to be revised from time to time during the year as situations change. The budget should be broken into categories by equipment types, locations and, where possible, by type of work performed, i.e., modifications, failure repair, etc. (7; 8)

#### B. Standardized coding for all equipment

51. In order to keep systematic track of the various pieces of equipment, a standardized coding system should be established. This coding should include such differentiation as type of equipment (crane, lift, truck, hustler, etc.), location of equipment (for relatively immobile items), and individual equipment number. In addition, other items might be included, such as model number, manufacturer, or whatever other categories might assist you in identifying or sorting similar pieces of equipment. The coding should also be fairly simple so that people in the field will not make errors when filling out failure repair paperwork.

#### C. Equipment file

52. Each item of equipment should also have a file. Upon purchase, all information pertaining to that equipment piece should be filed. This would include manufacturing data and part numbers, maintenance manuals, instruction manuals, etc. (3, 21, 22, 23) Also, any servicing done during the life of the equipment should be recorded and/or filed. (24, 25, 4, 5, 10, 16-20) This file should be reviewed periodically to see if the piece of equipment is having excessive failures, is receiving adequate service, etc.

#### D. Applications of equipment history

53. Once the actual maintenance of the equipment is begun, it is very important to keep detailed history records. With the records, trends can be determined, preventive maintenance instructions can be modified, decisions on replacing equipment can be made, and past responsibility can be established.



Repairs on the work site

54. The history should be reviewed periodically by the maintenance engineer to determine what, if any, changes should be made. If a computer is available, it can be used to sort the failure history on the basis of equipment types, failure types, cost amounts, etc. This will help highlight the important data. The computer can also be set up to generate exception reports whereby repeated failures will be highlighted.

55. The history is invaluable in forecasting manpower and money needs. The best predictor of future needs is usually history (with some modifications for expected changes). The need to forecast manpower needs is essential to ensure that adequate craftsmen are trained and available. Financial forecasting is necessary to determine whether repair or replacement is more cost effective. A predictor often used is expected tonnage/TEUs/hours of usage for the equipment.

VI. MISCELLANEOUS

#### A. <u>Safety</u>

56. Safety is a most important issue which addresses safeguards on the equipment and safe practices by the craftsmen. Hard hats should be worn in many situations, people should stay clear when hoisting objects, tools should not be left lying around, lockouts should be provided on machinery, etc. Much time and money is lost due to carelessness which could be avoided. Periodic meetings must be held to emphasize safety and to obtain feedback from employees regarding unsafe practices and safetyrelated improvements. Many safety items are required by local or national laws.

#### B. Spare parts/storekeeping

57. Also important because of the costs are spare parts inventory and general storekeeping. It would be desirable to have spares for everything, but the purchase and carrying costs of the spares would be excessive. The opposite extreme would be to stock no spares and to purchase items as needed from vendors or manufacturers. This procedure causes excessive downtime while waiting for parts. An appropriate middle ground must be determined. This determination will be influenced by many intangibles, such as port reputation, reliability of vendors, local availability of supplies, etc. Another important factor will be the degree of standardization of equipment. Manufacturers will often provide a list of recommended spares. In order to ensure that this list is not inflated with unnecessary parts, it is important to specify that recommended spares be supplied as part of the initial purchase price.


58. Lead time should play a part in the spares selection also. If a critical part must be shipped from another area with a lead time of several days to several weeks, that part should be stocked. If a vendor down the street has a particular part in stock, the need for you to stock that part is low. If the cost to the Port for downtime due to waiting for parts can be quantified, that would help greatly in making spare parts inventory decisions. Many times the only short-term cost to the Port is lost goodwill, however.

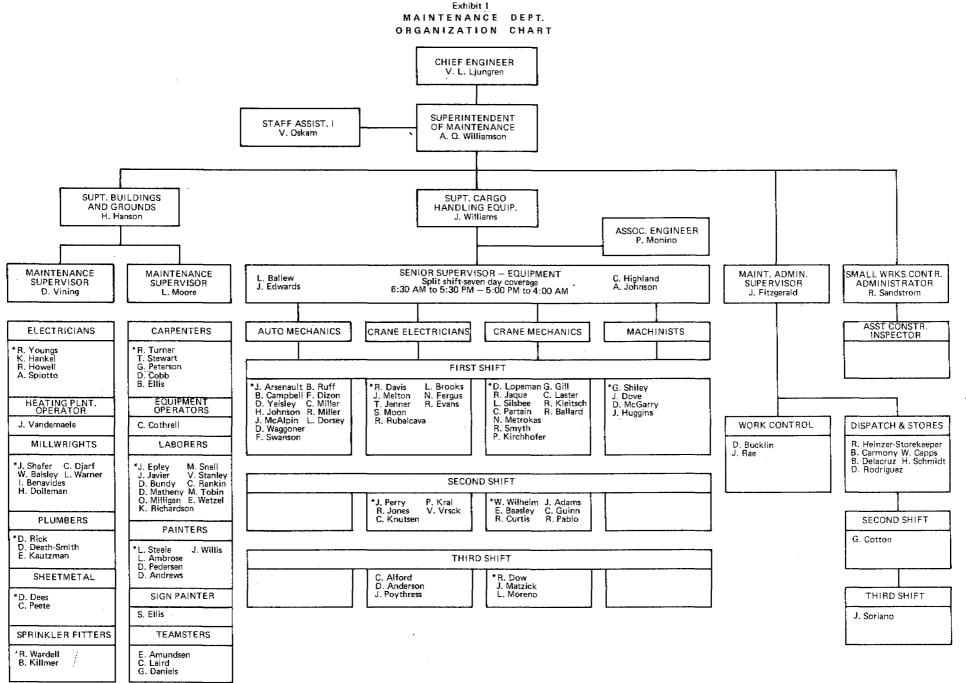
### C. <u>Contracting maintenance work</u>

59. All ports contract some maintenance work. Total contracting is often a viable consideration for the smaller port if <u>local</u> firms are available who do heavy equipment maintenance. Care must be taken to ensure that the contractor is experienced in the type of maintenance planned and that he has adequate forces, supplies, and equipment available locally to give good performance. A method of analysing contractor performance should be established in order to determine whether to continue the contract, and possibly as a means of assessing damages.

60. The major drawbacks of contracting maintenance are cost and a loss of control over the quality of work and the emergency response time. Contracting maintenance also involves a third party in any problems regarding number of failures or poor service. If maintenance is contracted, an administration system must be set up to co-ordinate the maintenance. Contract administration requires high skill by experienced personnel. This entails not only paperwork control, but also field inspections and problem resolutions. A contractual maintenance plan requires exacting specifications and control.

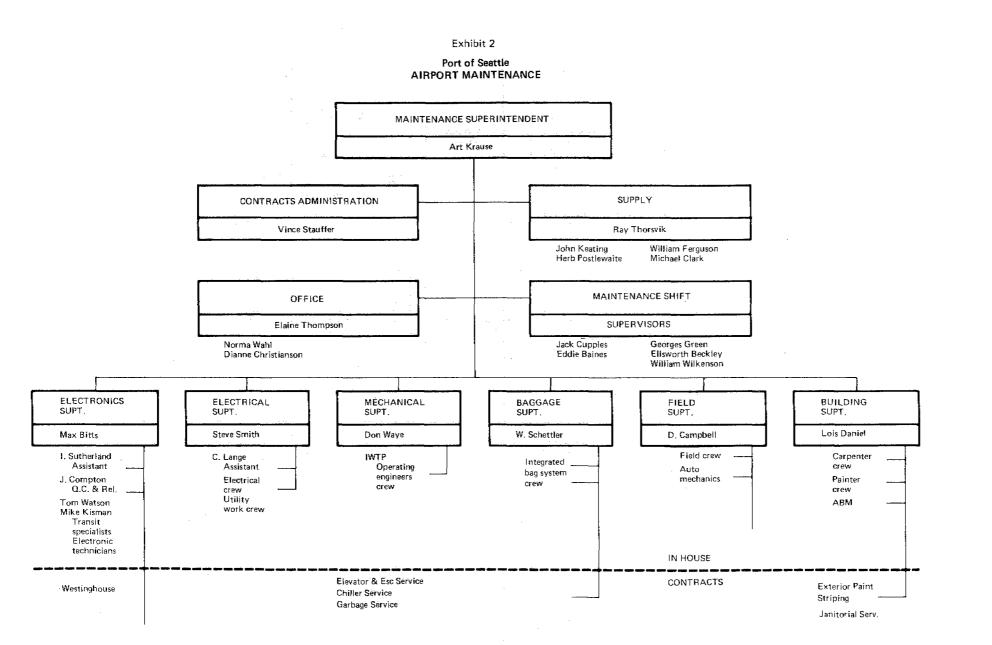
and the second second





\* Denotes Foreman

67

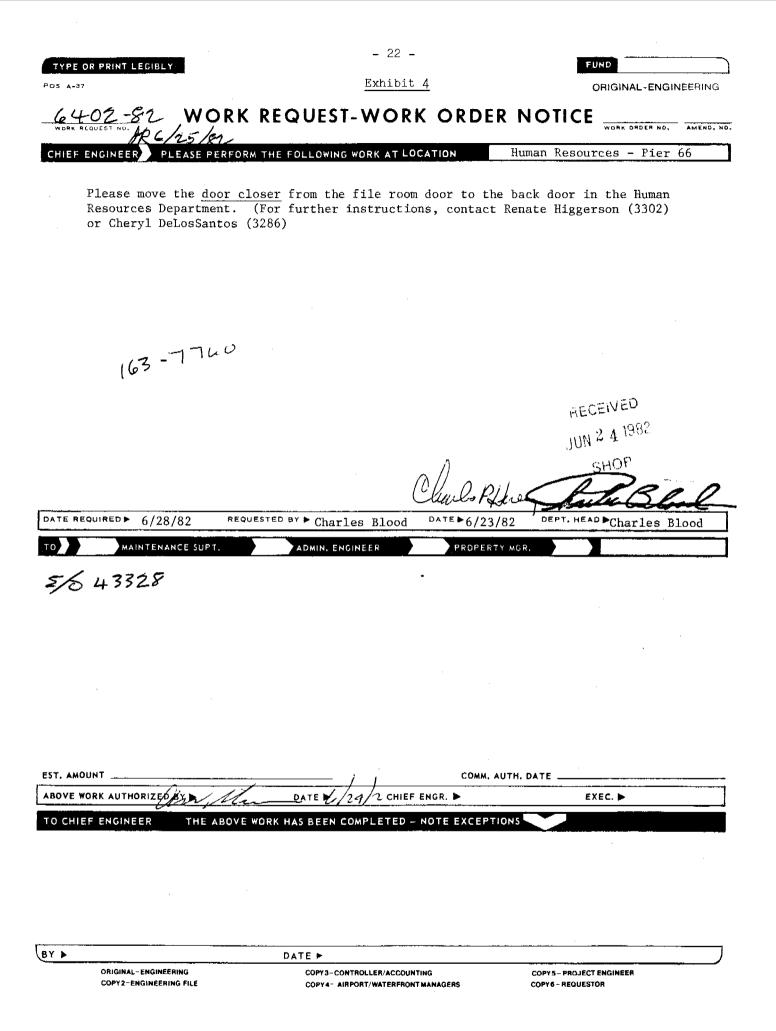


June 1980

			E	xhibit 3				
			FORMAT FO	R SPARE PAR	<u>TS LIST</u>			
CRANE SER	IAL NO.	REFEREN	ICE DATI	E: RECOM	MENDED SPA	RES LIST	Page	lof
SEQUENCE <u>NUMBER</u>	CONTRACTOR'S PART NO.	PIECE* MARK	DESCRIPTION	LOCATION/ FUNCTION	VENDOR NAME PART NO.	RECOMMENDED QUANTITY	UNIT <u>PRICE</u>	EXTENDED PRICE
1			Wiper Blade	Windshield Wip	ber .		· ·	
2		·	Arm	Windshield Wip	ber			
3		02A	Saddle Assy, Int., Fixed & move	Festoon Syster	n		•	
- <b>4</b>		02D	Wheel (Durethane), Saddle Type	Festoon Syster	n			
5		02C	Bumper, Saddle	Festoon System	n			
6		001	Flipper	Telescopic Spr	eader			
7		023	Bearing, Flange Cartridge	Telescopic Spr	eader			

- 21 -

\* Manufacturer's identification shown on the drawing and marked on a unit of fabrication.



	SEATTLE	<u>E:</u>	xhibit 5	5755	52
MAINTENA	NCE SERVICE	ORDER	37 36 TERMINE	WORK ORDER	
No H			/		
DATE REQUIRED BY	TIME REQUIRED BY DAT		NOTIFIED P.M. G.M. OTHER WORK REQUEST NUMBE	R	
PECIAL INSTRUCTION	TLWU	29/83 TELEPHONE NUM		TELEPHONE	NUMBER
			1		
AND UNITS	MATERIALS	STOCK/REQN.#		HOURS	DATE
			REPARED HMIT CONTACTS WI SPARE FROM BIT.		
				· · · · · · · · · · · · · · · · · · ·	
					• · • • •
					• • •
			BROOKS & MOON	2	
		<u>·</u> · · · · · · · · · · · · · · · · · ·			
l.		TOTAL PARTS	EQUIPMENT METER READING BEFORE	TOTAL LABO	DR
ACCEPTED BY	FOREMAN	N SIGNATURE	SUPER ISOR SIGNATURE	WORK ORDER INC	

- 23 -

#### MAINTENANCE SERVICE ORDER INSTRUCTIONS

#### INFORMATION REQUIRED FROM REQUESTOR/WRITER

- A TERMINAL LOCATION OF EQUIPMENT.
- B E.Q./BLD. NUMBER EQUIPMENT NUMBER OR BUILDING LOCATION OF ITEM.
- C ITEM TYPE CRANE, BOILER, WATERLINE, ROOF, FORKLIFT, ETC.
- D WORK ORDER/ACCOUNT NO. -- WORK ORDER NUMBER OR COST CENTER-ACCOUNT (EQUIPMENT) NUMBER.
- E SERVICE REQUESTED/PROBLEM REPORTED A SHORT DESCRIPTION OF WHAT NEEDS TO BE DONE OR WHAT HAS HAPPENED.
- F DATE REQUIRED BY IF UNKNOWN, INDICATE BY DASH.
- G TIME REQUIRED BY IF UNKNOWN, INDICATE BY DASH.
- H DATE NOTIFIED DATE WHEN SERVICE/PROBLEM REPORTED TO THE SHOP
- TIME NOTIFIED TIME WHEN SERVICE/PROBLEM REPORTED TO THE SHOP.
- J P.M., G.M., OTHER CHECK PREVENTIVE MAINTENANCE, GENERAL MAINTENANCE, OR OTHER (DAMAGE REPAIR, WORK REQUEST, ETC.)
- K WORK REQ. NO. WORK REQUEST NUMBER (IF APPLICABLE).
- L REQUESTED BY NAME OF REQUESTOR OR "BEEPER".
- M TELEPHONE NUMBER WHERE REQUESTOR CAN BE REACHED (DASH FOR BEEPER).
- N WRITTEN BY THE PERSON WHO FILLS OUT THE TOP PART OF THE MSO.
- 0 TELEPHONE NUMBER THE NUMBER FOR THE PERSON IN "G" ABOVE, MAKE DASH IF SAME AS REQUESTOR.
- P SPECIAL INSTRUCTIONS INVOICE TO, CUSTOMER ORDER NUMBERS, RELATED PAPERWORK NUMBERS, CONTACT FOR INFORMATION, ETC.

#### INFORMATION REQUIRED FROM THE CRAFTSMAN DOING THE WORK

- A QUANTITY AND UNITS QUANTITY OF MATERIALS USED AND UNITS RELATED TO THAT QUANTITY.
- B MATERIALS DESCRIPTION, VENDOR, PART NUMBER ETC.
- C STOCK/REQN. # STOCK OR REQUISITION NUMBER.
- D DESCRIPTION OF WORK DONE COMPLETE DESCRIPTION AND NAME OF CRAFTSMAN.
- E HOURS HOURS SPENT PERFORMING WORK. (IN HOURS AND TENTHS OF AN HOUR)
- F DATE DATE OF HOURS SPENT.
- G EQUIPMENT METER READING (IF APPLICABLE) HOUR METER READING OR ODOMETER READING WHEN EQUIP-MENT SERVICED REQUIRED FOR ALL PM WORK, OPTIONAL ON OTHERS.
- H ACCEPTED BY SIGNATURE OF TENANT PERSONNEL ACKNOWLEDGING NOTIFICATION. WRITE NOT AVAILABLE WHERE TENANT PERSONNEL CANNOT BE FOUND. MADE DASH IF NOT APPLICABLE.
- I COMPLETE MAKE CHECK MARK IF WORK ORDER COMPLETE.
- J INCOMPLETE MAKE CHECK MARK IF WORK ORDER INCOMPLETE.

INFORMATION REQUIRED FROM OTHER PERSONNEL

- STOCK/REQN. # -- MATERIAL COST FROM WORK ORDER ADMINISTRATOR.
- TOTAL PARTS -- TOTAL MATERIAL COST FROM WORK ORDER ADMINISTRATOR.
- TOTAL LABOR FROM FOREMAN.
- FOREMAN SIGNATURE SIGNATURE SIGNIFYING COMPLETE MSO FORM.
- SUPERVISOR SIGNATURE SIGNATURE SIGNIFYING COMPLETE MSO FORM.
- WORK ORDER COMPLETE SUPERVISOR CHECK IF WORK ORDER IS COMPLETE.
- WORK ORDER INCOMPLETE SUPERVISOR CHECK IF WORK ORDER IS INCOMPLETE.

## Exhibit 6

## Job assignment form

Job No.	Due Date	Date Issued to Craftsmen	Date Completed	No. of Hours	Misc.
			··		
·····					
· · · ·					
		·····•			
	· · · · · · · · · · · · · · · · · · ·				
				··	
ne#				Unit	PM

\_

17 1. J.	1. 2.	4.	
Exhi	D1	E.	

1130110,         DESCRIPTION         ACCT NO.         77310000         SERVICE SYS-OTHER         77330000         SERVICE SYS-OTHER         77330000         SERVICE SYS-OTHER         77330000         SERVICE SYS-OTHER         77350000         ELEVATOR & ESCALATORS         77400000         PARKING LUTS         77500000         PARKING LETION         775000000         PARKING LETION         77500000         PARKING LETION         7850000         PARKING LETION         78500000         PARKING LETION	JAN 300 650 17,500	FEB 600 400 300 650	TER MAR 400 300 100 650	11/1AL 37 APR 600 400 300 300 100	7 FACIL MAY 400 300 300 100 650	JUNE 600 400 300 300	3ULY 400 400 400 300 100	300	400 300 300	UCT 600 400 300	400	DEC 600 300	4,600
АССТ NO. 77310000 SERVICE SYS-OTHER 77330000 SERVICE SYS-FIRE CONTROL 77350000 ELEVATOR & ESCALATORS 77400000 PARKING LUTS 77500000 FENCES 77550000 FENCES 77550000 REMUDEL AND ALTERATIONS 776000000 COMMUNICATION SYSTEMS 77700000 CRAMES CONTAINER 78150000 YARD CRAME MAINTENANCE 78500000 FDA SAMITATION 78500000 CTHER EDWIRMENT 78500000 CUSTONER REIMBURSABLE	300 300 650 17,500	FEB 600 400 300 650	400 300 100 650	600 400 300 300 100	400 300 300 100 650	JUNE 600 400 300 300	400 400 400 300 100	AUG 600 400 300 300	400 300 300	UCT 600 400 300 300	400	DEC 600 300	4,600 400 2,200 3,700
SERVICE SYS-OTHER       77330000         SERVICE SYS-FIRE CONTROL       77350000         SERVICE SYS-FIRE CONTROL       77350000         ELEVATOR & ESCALATORS       77400000         PARKING LUTS       77500000         FENCES       77500000         REMUDEL AUR ALTERATIONS       77600000         COMNULICATION SYSTEMS       77700000         CRAMES CONTAINER       78150000         YARD CRAME MAINTENANCE       78280000         FDA SARITATION       78500000         OTHER ENDIRACIT       78810000         CUSTONER REIMBURSABLE       78810000	300 300 650 17,500	) 400 300 650	400 300 100 650	400 300 300 100	400 300 300 100 650	400 300 300	400 400 400 300 100		400 360 300	300 300	400	300   400	400 2,200 3,700
SERVICE SYS-FIRE CONTROL       77350000         ELEVATOR & ESCALATORS       77400000         PARKING LUTS       77500000         PARKING LUTS       77500000         FENCES       77500000         REMUDEL AUR ALTERATIONS       77600000         COMUNICATION SYSTEMS       77700000         COMUNICATION SYSTEMS       78150000         YARD CRADE MAINTENALCE       78280000         FDA SAMITATION       7850000         OTHER ENVIRONCE       7850000         COMUNICATION       7850000	300 300 650 17,500	300	300 100 650	300 300 100	300 300 100 650	300 300 100	400 400 - 300 100	300	300 300	300	300		400 2,200 3,700
ELEVATOR & ESCALATORS       77400000         PARKING LUITS       77500000         PENCES       77500000         REMUDEL AUR ALTERATIONS       77600000,**         COMUNICATION SYSTEMS       77700000         COMUNICATION SYSTEMS       77700000         COMUNICATION SYSTEMS       78150000         COMUNICATION SYSTEMS       78500000	390 650 17,500	300	300 100 650	300 300 100	300 300 100 650	300 300 100	400 400 - 300 100	300	300 300	300	300		400 2,200 3,700
7750000 FENCES REMUDEL ADD ALTERATIONS COMMUNICATION SYSTEMS 77600000 COMMUNICATION SYSTEMS 77700000 CRADES CONTAINER 78150000 FDA SAMITATION FDA FARAFA	300 650 17,500	300 650	300 100 650	300 100	300 100 650	300 300 100	300	300	300 - 100	300	300	400	3,700
77550000         REMUDEL AND ALTERATIONS         77600000         77600000         77700000         77700000         77700000         77700000         77700000         77700000         77700000         78150000         78150000         78280000         78500000         78500000         78500000         78500000         78500000         78500000         78500000         78500000         78500000         78500000         78500000	17,500	650	100 650	100	100	300 100	100		- 100	300	100	400	
77600000 COMPUTICATION SYSTEMS 77700000 CRADES CONTAINER 78150000 YARD CRADE HAINTENANCE 78280000 FDA SAMITATION 78500000 78500000 78810000 CUSTODER REIMBURSABLE	17,500		650		650	100			100		100	100	1,000
77700000 RANES CRITAINER 78150000 TARD CRADE MAINTENANCE 78280000 78500000 78500000 78500000 78510000 CUSTODER REIMBURSABLE	17,500		-										
78150000 YARD CRADE HAINTENANCE 78280000 78500000 78500000 78500000 78500000 78500000 78510000 78510000	17,500	a `				650	650	650	650	750	650	650	8,000
THER EDUIDAEGT 7830000 78500000 78500000 78310000 78310000	•	179500	17,500	17,500	17,500	17,500	17,500	17,500	17,500	17,500	17,500	17,500	210,000
2THER EQUIPAEQT 78810000 205TORER REIMBURSABLE	5,350		5,350	5,350	5,350	5,350	5,350	5,350	5,350	5,350	5,350	5,350	64,200
CUSTONER REIMBURSABLE					250			250					500
CUSTONER REIMBURSABLE			520			250			250			250	1,000
CUS10HER REIMBURSEMENT78910000	,,		÷				·				·		
MAINTENANCE EXPENSE	27,850	0* 28,900*	29,5507 *	* 30,100	29,850 *	* 30,2501	43,600 *	* 30,250	29,700	29,8501	29,000	* 29,100	368,000+ *
SPERATINS & MAI IT EXPENSE 	27 4 20	0★ …33,130≭	33,780+	* 34,380:	34,080 *	* 34,480	47,830 *	* 34,530	33,930 *	* 34,080*	33,230	* 33,420	419,000+ *

#### Exhibit 8

REPORT NUMBER GLR311 (FCR312) DATE-TIME RUN 102182

#### PORT OF SEATTLE RESPONSIBILITY HIERARCHY RESPONSIBILITY STATEMENT SEPTEMBER 1982

PAGE 251 SEQUENCE: ACCOUNT

39,478

15,585

. 0

.0

- 1 1	30	11	١O	157	'
-------	----	----	----	-----	---

11,405

5,548

11,405

5,548

#### TERMINAL 37 R.E. MAINTENANCE

	- MONTH-T	0-DATE					VEAD-TO-	DATE	
ACTUAL	BUDGET	VARIANO	CE	ACCT		ACTUAL	BUDGET	VARIANCE-	
THIS MO	THIS MO	DOLLAR	%	NUMBER	DESCRIPTION			DOLLAR	COMMITMENTS

#### OPÉRATING & MAINT EXPENSE

.0 86220000 ALLOCATED MARINE MAINTENANCE

.0 87000000 ALLOCATE ADMINISTRATIVE OVER

					ATING EXPENSE					
			.0		SIGN MODIFICATIONS	634	150	484	322.8	
9,216	3,330	5,886	176.8	74220000	CRANE OPERATING EXPENSE	64,646	29,970	34,676	115.7	
5,219	1,605	3,614	225.2	74280000	YARD CRANE OPERATING EXPENSE	45,462	10.215	35,247	345.1	
4		4	.0	76200000	TAXES	235		235	. 0	
14,440	4,935	9,505	192,6	70500000	TOTAL OPERATING EXPENSE	110,977	40,335	70,642	175.1	
				MAIN	TENANCE EXPENSE					
374	800	426-	53.2	76510000	WHARVES & PIERS	5,182	7,400	2.218-	30.0	
1,190	750	440	58.7	76600000	BUILDINGS	12,882	6,750	6,132	90.9	
2,759	600	2,159	359.8	77000000	TRUCK SCALES	4,586	5,050	464-	9.2	
347	700	353-	50.5		VARD AREAS	7,408	19,600	12,192-	62.2	
457	400	57	14.2		LANDSCAPING	12.959	7,139	5,820	81.5	
			.0		DRIVES & ROADS	3,502	1,200	2,302	191.8	
605	1,000	395-	39.5		SERVICE SYS-MECHANICAL	10,118	8,600	1,518	17.6	
479	600	121-	20.1		SERVICE SYS-ELECTRICAL	12,519	5,200	7,319	140.8	
465	400	65	16.2		SERVICE SYS-FIRE CONTROL	5,164	3,500	1,664	47.5	
113		113	.0		ELEVATORS & ESCALATORS	209	400	191-	47.9	
	300	300 -	100.0		PARKING LOTS	39	1,900	1,861-	98.0	
	300	300-	100.0	77550000		144	2,700	2,556-	94.7	
1,765	100	1,665	664.9		REMODEL & ALTERATIONS	4,885	700	4,185	597.9	
81-	650	731-	112.5		COMMUNICATION SYSTEMS	2,385	5.950	3,565-	59.9	540
38,692	20,210	18,482	91.4	78150000	CRANES, CONTAINER	222,016	191,050	30,966	16.2	2.774
19,211	10,140	9,071	89.5	78280000	YARD CRANE MAINTENANCE	99,277	62,520	36,757	58.8	3,409
			. 0		FDA SANITATION	36	500	464-	92.8	01.00
	250	250-	100.0		OTHER EQUIPMENT	185	750	565-	75.3	
3,802		3,802	.0		CUSTOMER REIMBURSABLE	21,235		21,235	.0	
1,121-		1,121-	.0		CUSTOMER REIMBURSEMENT	38,049-		38,049-	.0	
69,057	37,200	31,857	85.6	76500000	TOTAL MAINTENANCE EXPENSE	386,682	330,909	55,773	16.9	6,723
83,497	42,135	41,362	98.2	70000000	TOTAL OPERATING & MAINT EXPE	497,658	371,244	126,414	34.1	6,723
83,497-	42,135-	41,362-	98.2	00000000	NET AFTER OPERATING & MAINT	497,658-	371,244-	126,414-	34.1	6,723-
				INDI	RECT EXPENSE					
				8110	CATED COSTS					
74		74	.0		ALLOC INSURANCE FROM ADM/OH	200		000	•	
57,799		57,799	.0		MARINE MAINTENANCE DVERHEAD			209	.0	
11 405		11 405			MARINE MAINTENANCE UVERHEAU	160,355		160.355	.0	

39,478

15,585

ł 27

## <u>Exhibit 9</u>

#### Stores record card

DATE MO.DAY YI	DOCUMENT OR DEPT. R. NO.	QTY.	BAL.	DATE MO.DAYIYR.	DOCUMENT OR DEPT. NO.	OTY.	BAL.	DATE MO.DAYIYR.	P.O. OR REQ'N NO.	QTY.
						• • • • • • • •				
						· · · · ·				
	<u> </u>	<u>↓                                    </u>	╍╍┺╾╍┺╼╌┖╶╾╹┖╌╴┪		i i i indiana				<u></u>	<u> </u>
س <u>ا المحمد</u> . ا	· · · · · · · · · · · · · · · · · · ·	+.1.1.1	-1-1-1-1- <u>1</u>			· · · · · .				<u>_</u>
<u></u>		<u>↓_↓.↓ ↓ ↓ ↓ ↓ ↓ ↓ ↓ ↓ ↓ ↓ ↓ ↓ ↓ ↓ ↓ ↓ ↓ </u>	المسلم بالديد ال			1				
<u></u>					<u>                                      </u>		<u> </u>			
					<u>;</u> 1	<u> </u>			<u> </u>	<u></u>
									<u> 1 1 1 1 </u>	
· <u>····</u> ···	╶┊╶┇╶┹┉┉╄╼ <u>┉┠╶</u> ┨╴		. <u></u>	<u>  -                                   </u>	<u> I I I I I I I I I I I I I I I I I</u>			╽╴╴╴┙╴┡╌╍┶╌┥		
		╎╌╎╌╎╴┼			- the state of the		2 1 1 1 1	┟╵╹╺┝╸┙┤		
· · · · · · · · · · · · · · · · · · ·	···	<mark>┼╌╵╍╍┶┈┶┈┶┈┽</mark> ╸	╾┷╍┵╸╵╸┖┈┆		<u> </u>				1 1 1 1 1 1	
<u> </u>		┝╜╼┖╧╺┖╼╄	-1		▲ ━━┺┉┈┥╍┉┠┈┉╧╶┑				<u></u>	4 1 4 4
<u>! ,                                 </u>	·· + ·· · · · · · · · · · · · · · · · ·	┝╹┺┸┷╄			1 h		<u> </u>	┝┷╌┊╺╍╴┊╺┶╴╽	<u></u>	<u> </u>
							<u> </u>		<u> </u>	<u> </u>
							أبببت			
					<u> </u>			L. I.		
		┝╌┶╌┷╴┢╴					1			
Lil						- Caral a	- 1	11.1.		<u></u>
<u></u>		11,1						1 1 3 4 4		<u></u>
<u> </u>	L L.			11,1,1						
SOURCE	(1)			1 4 4 1 1 1	(2)					
UNIT OF	ISSUE	UNIT C	1	·	EAD TIME DA	Y SI	ORDER	POINT		
STOCK NO.			DESC.				······································	LOCA		

#### Exhibit 10

#### PORT OF SEATTLE STORES TRANSFER/REQUISITION

1) TODAY'S DATE

Nº 42740

3)	st <del>endor, <sub>e</sub>n e</del> t tit		MARK FOR	<u></u>	7		4}	CHARGE TO				
A)	PERSON	**********	· · · · · · · · · · · · · · · · · · ·				A) ACC	CT. NO.				
B)	DEPARTMENT				1		B) W/C					
C)	LOCATION		BUILDING		-							
5)			e data if applicable)				······			MS	O NUMBER	
6)	SUGGESTED SC	OURCE OF SU	PPLY (If known)			·						
7) ITEM NO.	BI STOCK NO		9) DESCRIPTION	10) QTY REQ	11) UNIT SI	13) STOCK	LOCATION	4) CHARGE TO	14) QTY REC.	15) UNIT PRICE	16) TOTAL	17)
	<b></b>		·······									
												_
									- <b>-</b>			
	···*····											+
										· · · · · · · · · · · · · · · · · · ·		-
												+
												f
			· · · · · · · · · · · · · · · · · · ·									
									-			
	· · ···		<u> </u>									+
												+
							· · · · · · · · · · · · · · · · · · ·					╞
		·	······································			· · · · ·						╀
	• • · · · · · · · · · · · · · · · · · ·	<u> </u>	······									+
			<u></u>			†				····	1	$\uparrow$
						†			1			
						[						
1 B1	MAT. REQ. NO.	20) ORDEREL	D BY						24	SUBTOTAL		_
		21) APPROVE	· · · · · · · · · · · · · · · · · · ·	·		·	* F(	OR CREDIT	25) 26)			-
19	PUR. ORD. NO.	22) FILLED B	Υ		DATE			DPIC1.00	20.	TOTAL	L	
		231 RECEIVE	D BY		DATE			180-8				

Exhibit 10 (continued)

TODAY'S DATE - self-explanatory. Enter the numeric day, month and 1. vear. DATE REQUIRED - this is the date the material is needed to begin the 2. work. Enter the numeric day, month, and year. MARK FOR - this section will contain information on who and what depart-3. ment is to receive the material. Person - the name of the person who is to receive the items a. b. Department - the name and the classification of accounts department number. Location - the specific area, including a building name or number C. if appropriate, where the items are to be delivered. CHARGE TO - this section will contain information on which account is 4. to be charged for the material ordered. Caution : MSO numbers will not be recorded as "Charge To" accounts. Account Number - the classification of account number as assigned a. by the Accounting Department. Work Order Number - the number assigned to each work order by the Ъ. Engineering Department. MSO NUMBER - the number assigned to the Maintenance Service Order с. by the Waterfront Maintenance Shop. 5. PARTS ARE FOR - a brief description of what the material will be used on or for. 6. SUGGESTED SOURCE OF SUPPLY - where the items can be purchased, if known. 7. ITEM NUMBER - as each stock number or description is entered, the next consecutive number will be recorded. 8. STOCK NUMBER - part number, manufacturer's number, or vendor's number associated with the item. 9. DESCRIPTION - a brief explanation of what the part is. 10. QUANTITY REQUIRED - the number of units needed. 11. UNIT - the unit of measure associated with the item. S/P - "S" for each item issued out of stock. "P" for items purchased. 12. 13. LOCATION - designated area assigned to each stock item. 14. QUANTITY RECEIVED - number of units issued. 15. UNIT PRICE - price per unit of measure. 16. TOTAL - total price per item number (block 14 times block 15). 17. \* - check when items are returned for credit. MATERIAL REQUISITION NUMBER - printed number in the upper righthand 18. corner of the Material Requisition. 19. PURCHASE ORDER NUMBER - printed number in the upper righthand corner of the Purchase Order. 20. ORDERED BY - name of the person placing the order. 21. APPROVED BY - signature of the person authorized to purchase the material. 22. FILLED BY - name of the person retrieving the items from the storeroom. 23. RECEIVED BY - name of the person receiving the items. 24. SUB-TOTAL - total of column 16. 25. SALES TAX - sales tax involved for items consumed by the Port.

26. TOTAL - combined total from block 24 and 25.

TIEGEN/805/59A/07

				Exhibit 11			
MONTHL	Y VEHICLE	GAS R	EPORT	MONTH/YEAR		LOCATION	VEHICLE NUMBER
NSTRUCT							lucy, General Services
	Pier 6	6. Odom	eter readi	ng must be indi	cated at	end of each r	nonth.
	GAL. of	PUMP	QUARTS	ODOMETER	Ì		
DATE	GASOLINE	NUMBER	of OIL	READING	COMM	ENTS	
••••••••••••••••••••••••••••••••••••••		,,,,,,,,,,,,,,,,,,,,,,,,,,,,,,,,,,,,,,		· · · · · · · · · · · · · · · · · · ·			
					+		, , , , , , , , , , , , , , , , , , ,
·····							
							<u></u>
		<b></b>					
							·····
		······································				· · · · · · · · · · · · · · · · · · ·	
				······	1		
					f		
					<u> </u>		
							·····
	-++						<b></b>
				······································			
							······································
<u> </u>				·····	<u> </u>	<u></u>	
					1		
······································	1 1						
<u> </u>					ļ		
OTALS							
60-44							
	-Aurora Articles						

Exhibit 12

	Р	ORT			
	SEA	ORT of ATTLI	E		
GAS DISBURS			No.	401	111
	Date		_19		
Mileage					
Vehicle No.					
Issued by					
ACCOUNTING CODE					
Remarks					
YOUR SALE NO		GALLON	READING -	FINISH	
YOUR SALE NO		GALLON		FINISH	
YOUR SALE NO		GALLON		FINISH	5
YOUR SALE NO					
	10.	GALLON	~		
PREVIOUS SALE N	10.	GALLON		START	
PREVIOUS SALE N Gallons Deliver	io. red 🌩	GALLON		START	
PREVIOUS SALE N Gallons Deliver	ADD	GALLON		START	

	- 33 -		
	Exhibit	13 Copies To:	DATE
EQUIPMENT FAILURE TIME R		- Voyses IV.	11-0-01
EQUIPMENT FAILURE TIME A	LFUNI		TERMINAL
NAME OF SHIP	WORKING	A DESCRIPTION OF THE PARTY OF	/ 0
PANCALDO	TYES NO	PIERWARKS I	LOCATION
		53-4-4-82	SAME
REPORTED BY		22 4-13-01	2
	<b></b>	<b></b>	
SUPV. PAGE BOY TOWER PERS	DOCK PERS	FOREMAN DISPATCHER	OTHER
LAST NAME OF REQUESTOR OF SERVICES		TIME-TRAVEL ON TERMINAL	SHOP? OTHER
LINKNOWN	T-37	YES CIN	S YES CHNO
TYPES EQUIPMENT REQUIRING	REPAIRS OR SER	VICE	
CRANE # RTG #	OTHER #		
36			
	v <b>iz a</b> r <b>a</b> 14 - 4 - 4 - 4		
CAUSES OF MALFUNCTIONS: AREA ELECTI	RICAL MECHAI	NICAL OTHER, INDICA	TE BELOW
	٢٦	۲'n	
воом			
	4		
SUSPECTED DEFECTIVE COMPONENTS:		REMARKS	
1 · · · · · · · · · · · · · · · · · · ·		[ '	
SEAT NEED AJUS	TMENT ON	COFFEEBREN	AIR ( 2 DOOHRS)
			(
SFAT WAS OR - C	PERATOR	COMPLAINED	HBOUT LOOSE
TRANSFER TR	A		TE
TROLLY WIRE - TR	OLLYWIRE	WAS I GAT	SUT TEHLEX
ONE MORE NOTCH	- ALSO SLI	DING MAINON	DIAN'T CTAY
CLOSED - MADE T		Y RELAND	
	MECHANICAL	YDRAULIC TWISTLK	S
CAUSE			
USER DAMAGE	MECHANICAL	YDRAULIC OTHER	
CAUSE			
OPERATOR ABUSE OPERATOR ERROR OTHER	R. INDICATE		
	·, ··· <b>·</b> ····		
TYES NO TYES TO			
MISC, EMER. CALLS:			
WORK ACCOMPLISHED D	URING COFE	FE BREAK MA	David Trace MX
WORK ACCOMPLISHED D MACHINE DOWN AT MACHINE BACK ON 2000 2010	LINE TOTAL DOWNTIM		
2000 2010	NO DOL.	10771	
2000 2010	NO DOM	MINE W	$\sim$
180-32			6/81

1	/ → 16F7.0#1 SA	05.097087	24	Mangrady Radis Fragilitian E	xhibit 14			PACE i
				JANUMEY 19				
- T-1 - T-1								
÷	1.056563.00067	3,771-14 100.06350100	). <b>)</b> EM	በሚሰጥ የሚቀም የሚሰር የአስራ አስራ የ	1		MSC	414.7. MM
~	եերեմ է ենկայո	a a datak ina na a		DEGCRPD 3.0N		- COMPANY	HDUNG C	JSGH Filler
	18	000	0 i	MCV: 36 SC(1), MCVC 23 30 2850	1.78年7	33	04.00	CRMU
-			01	MON OTDE USG. 8. 307		83		CEND
	18	(:CH)	O i.	RELOCATE ALPHA TEMP, UNITE	17 37	35		CFF1.
	18	000	0.5	OK & MAINIAIN 200 & BR	47 77	83	08.00	CRH
- <b>-</b>				L. REAMLCHANGE . BE . EE .		89	0.0 - 0.0	GREL
	18	OOC -	$O_{2}$	SAMAL & CARCE BC & BL	\$7 N7	88	O2 , CO	CRELL
	1.8	COU	01	START & CHECK BR, 20, 28	17 77	÷Э		CRFL.
•		COD	03	NO WORM LICETS LONG 257/ER		5B		DEPL.
	12	COC	01 Ol	CK CURRENT DRAS & THE REPRESE	17 77	83		に代析し、
	15 	(CCA.) Contract	()) ())	CK CUT BEZET FOR CRERATIONS	17 27	жЭ		CREL.
•	13	COC COO		OC DUT ESZEZ FOR OPERALICAE OC DUT ESZEZOR FTH OPERALICAE		23		
	173	000	03	CK CZO OF ELECT SYS BEZES	17 87 17 87	83		UPERL. Service
				CK GZO DE ELECT SYN BEZER CK GZO DE ELECT SYN BEZER	17.87	83 83		12時時111
•	18	COU	03	CHECK BEACD ON ESTER CHECK BEACD ON ESTER	17 87	83 83		united and the second s
	15	000	03	CHECK REARS ON REAR	1/ 2/	65 83		URBL.
ا بھ					1/157.	83		CRUC
-	13	000	01	START UP ESZENZE: & CEECK DUT	1/ 8/	83	04.50	CRIND
1	18	000	01	SEWER OF & CHECK BC & B7	17 BZ	83	04.00 .	
	<b>. 1</b> 8			START UP & CHI/CK 28 & 38	17 87	83 🖉		URMU.
-	1.03	OOO	Оэ	CK COMPLYTYCHIY&, DPBB, 28, 32	17 EZ	83	< 0.3+00	CRNL
1	13.4	000	01	CHECK OUT BE & B7 T	t∕ ∃∕	83		URH
•			Öi	CIC HINC CON HU WORKS, 36 & 37	37 B7	8B	O∂÷CQ	
	13	()()()	01	1.00gP POWER SHALLAND B	37 77	. 83 .	93-00 pA	
	1.75	000	Ċ1	CREET FOR EAGLER UPP BHIDE	17 67 j. s	83 .		1.H. 1.
- *			Q1		1/14/	83	ି ୍ ୍ରାନ୍ ଦେଲ୍ଲା ବ୍ୟୁ	
i	18	4)09)	03	CK CONDITION OF BEAMS SEADS/37	1/14/-	- 83 -		(電圧)
ł	13	000	01	CIC CUT FRAZERZENY & STAUT DOWN	17157	83		()均定1.
	13		£0.1		17157	83		inter and a second s
· · ·	18	000	01	SHUT DOWN BOZDY & CHEERBADERS	17157 17 87	83 83		CSH1.
	18			START UP D6 & B7 START UP E8 & BR	17 87 17 87	83		(1) 日本
•	18	C(A)	01	MARE MOLNY BOLTS: 36, 37	17.57	··· 역수····· 왕당		NER
1	18	000	05	CANTRY BRACE COURT DOLTS, 36, 27	17 57	65 83		Politika CBFh
أمم	15	000		SHLD DUNN 22 2 32				GRISCI
•	18	0(3)	03	MENIDER 28, 38, 36 & 37	17 87	. o.s 82		. MANNE A AND AND AND AND AND AND AND AND AND A
	13	000	03	MONDICH 28/29/38/36	1/ 8/	83		CENTRU CENTRU
أسم	111		01		17. 37. 17. 37. au			CRMD
	18	COO	01	START UP P8/88/89 % MENUTER	1/ 7/	83		CRMU
	18	000	Q1	START UP 88732 & CHUCK CUT	17 R7	83		URIND
ابد				MONDITCH, R.G. & BZ	<b>1</b> 7	83		GRMD
-	18	000	Οx	SHUD DOWN 20202	17 87	83		CEdMO
1	18	000	Q 5	WORK ON HEAD DEDGE ON 20/F9	17187	83		CEPU
- <b>-</b>	1.S		Qi	EFAM CHANCE, PR & BR			03.00	URMO
	15	C(C)	03	SHUY DOWN 28 & 32	17 E7	83		CRMU
	18	0GO	0)	MONITOR BOZET MORKING SELP	1/ 7/	83		CRIND
	<b>1</b> []			MINITE 22/28/28 MORING SHIP	ana a 11/a 22 dara ar a			CRNL
-		COC	Q1	START DE 26737 & BURDIUR START DE 28732 & BURTUR	17 87 17 87	83 83	05.00	GENE
•	132 151	COC	O i				. 05.00	CENU

.

), tem Nomber	CRAFT	DESCRPTION	BATE COMPI		MSO THÙURS		
036	CRNO	STARF & CHECK	17197 1	83	02.00		
0.36	CRMO	SHED DOWN & GRIEDL & WATER	17397 1	83	08.00 i	an an ann an ann an tha ann ann an ann ann ann an ann an an an	• ••
036	CLOMD	PACHATETTURE			01.50		·
0.36	CRMC	HOND TOR	the second s		02.00		
036 036	CRMD	START AND CHECK			09.00		
036	CRND CRND	MONDAOR MOVE AO 19501 MARK			01.50		
0.36	GRNO	GR BEAM, ENG. ONL & WATER			08,00 05.66	e magna caannanan correction of a second of the correction of the	
0.36	CRND	NECTORNAL TING COLLEGE WALLERS			02.00		
0.36	CRND	START UP & CHECK			05100		
0.36	CEDIO	MUNATOR	and the second second second		03.00	the second se	
0.36	CREU	UNSTE 100 FT SHOHEPUWER CORD			09150		
036	CREI	NO CONTRUL PUR LITCHT / BACIGREACH			01.00		
O.3G	GRI	BYPACS THE UP STOP LIMIT	A.A		04.00		
006	CREU	BEAM NOT WORKING			02.00		
036	CIGHE.	(NSTEL SHOREPOWER EXT CORD	37167 3	83	02.00		
CGC (	CR32	CHECK OUT & SHUT DOWN	17187 3	83	08.00		
0.16	CRF1	REPL BURNED OUT LIGHTS		83	$Oe^{2}$ , $OO^{-1}$		
0.30	CRMO	PICIPALITOR			03.50		
036	CRNC	CK OUT BEAM & BOOM SLACK LIMIN			09.00		
036	CENIC	MONUTOR MORICONG SHIP			05.00		
036 036	CRNO CRNO	REPL BOLLER FIN ON BEAM 120			01.00		
036	C13540	MOVE TO 1550' MARK			02.00		
036	CRMD	MONATOR, CHECK DEAM 120			01.50		
036	GRNO	START, CHECK & HONDIOR BEAM & HOUR CHANCES			02,50	· · · · · · · · · · · · · · · · · · ·	
096	CRNC	MAXINTENAMCE			04.00		
0.37	CRMD	MOVE MORTH TO FIRST PIN HOLES			02:00		
037	CRNU	SCOPT OF STATE			08.00		
037	CREL	UNTERMODITED LOSS CONTROL FOR			03.00		
037	CRED.	OPERATE & CK HOICY & TRULLEY			11.00		
0.57	GL&A.	MATH BREAKER NOT WORKING			01.50	the second se	
037	CREL	RZR DNE BUOM DOC FLOODLICHY	1/16/ 8		02.00		
037	CROEL.	BROKEN TUICI LOCK	17/37 - 8	83	03.00		
037	CREL	INTERMONTENE CONTROL POWER	17107 3	83	01.00 -		
0.37	CRUT	NO HOUST	17 87 - 1	83	02.00		•
0.57	CDEL	REPL BOOM AZC LIGHIS			06: 00 j		
033	GRH2.	DATERATIVENT ROIST, NO TROLLEY			06.00		
037	CRUL	CK NUND WARNER & MOVE			04.00		
037	CRND CRND	POVE DO SOUTH			01.00		
037		REPLACE FLOPPER			09.00		
037	CRNC) CRNC	START, CHECK BEAM, BOOM, SLACK			02.00		
0.37	CRNO	BOVE NO. TO 2850' MARK REPAIR CORNER ROLLER, B-124			08100		
037	ELEC	RELAMP ELEVATOR CARS & PITS					
037	PROPR	PAINT WINDOW FRAME			02.00		
037	CRNO	CK FUEL LEAK & REPAIR			02,50	· · · · · ·	
0.37	CRM)	MONITOR WORKOTEC SHOP			02.50		
037	GRAND	MOVE TO BOW OF THE SHOP			02.00		
0:37	CREE.	INTERMITTENT TRULLEY			07.00	· · · · · · · · · · · · · · · · · · ·	

## Exhibit 16



	Strad	dle C	arrier	
N≌	Hour	meter	reading	
8				
9				
10			·	
13				
_15				
16				
17				
19				
20				
21		<b>.</b>		
22			-	
23				
24				
25				
26				
27	•			
28				
29				
30				
32			· · · · · · · · · · · · · · · · · · ·	
34				
35				
36				
37				
38				
39				
_				

.

PREVENTIVE MAINTENANCE INSTRUCTIONS PM1 #: 100161 * JOB TITLE: HITACHI DIESEL 50 HOUR SERVICE PAGE 1 DESCRIPTION OK BAD COMMENTS CLEAN CRAME - MACHINE HOUSE, CABS, ETC., IF NEEDED. CAMM CLUNDITION. ** CLEAN CRAME - MACHINE HOUSE, CABS, ETC., IF NEEDED. CAMM * VISUALLY NOTE SPOOLING OF WIRE ROPE ON DRUMS, REPORT ABNORMAL CUNDITION. ** CHECK AIL INSTRUMENTS FOR FUNCTIONAL OPERATION. ** * OFECK ALL INSTRUMENTS FOR FUNCTIONAL OPERATION. ** * VISUALLY INSPECT CONDITION OF LADDERS AND SAFETY RAILS, REPORT DISCRETANCIES. ** ** CLEAN ALL DIRTY WINDOWS ON CRAME. CHEAN ** MAIN ENGINE ** CHECK OIL LEVEL. ADO 164/ ** CHECK OIL LEVEL. ADO 164/ ** CHECK OIL LEVEL. ADO 264. ** CHECK OIL LEVEL. ADO 264. ** CHECK COLANT LEVEL. ** ** CHECK LUBRICATION OF OPEN GEARS (BODM HOIST, MAIN HOIST, TON'*			Exhibit 17		and the second secon
DESCRIPTION DESCR			PREVENTIVE MAINTENANCE INST	RUCTIONS	
<ul> <li>A. CHECK DILLEVEL. A00 2 g4.</li> <li>A. CHECK ULLEVEL. A00 2 g4.</li> <li>A. CHECK ULLEVEL. ACO 2 g4.</li> <li>A. CHECK LUBRICATION OF OPEN GEARS (BOOM HOIST, MAIN HOIST,</li> </ul>	PM1 (	<b>#:</b> 100161	* JOB TITLE: HITACHI DIESEL 50	HOUR SERV	ICE PAGE 1
<ul> <li>CLEAN CRANE - MACHINE HOUSE, CABS, ETC., IF NEEDED. C/MAN</li> <li>VISUALLY NOTE SPOOLING OF WIRE ROPE ON DRUMS, REPORT ABNORMAL CONDITION. OK</li> <li>CHECK OIL LEVEL IN HYDRAULIC SUMP TANK FOR SPREADER. OK</li> <li>CHECK ALL INSTRUMENTS FOR FUNCTIONAL OPERATION. OK</li> <li>MAKE OPERATIONAL CHECK OF GRANE. OK</li> <li>VISUALLY INSPECT CONDITION OF LADDERS AND SAFETY RAILS, REPORT DISCREPANCIES. OK</li> <li>SC GLEAN ALL DIRTY WINDOWS ON CRANE. CIMAN</li> <li>MAIN ENCINE</li> <li>A. CHECK COLLANT LEVEL. A00 1641</li> <li>A. CHECK HYDRAULIC STARTER FLUID LEVEL. OK</li> <li>A. CHECK COLLANT LEVEL. OK</li> <li>A. CHECK COLLANT LEVEL. OK</li> <li>A. CHECK COLLANT LEVEL. OK</li> <li>A. CHECK LUBRICATION OF OPEN GEARS (BOOM HOIST, MAIN HOIST,</li> </ul>		DESCRIPTION		OK BAD	COMMENTS
lister in the second		CLEAN CRANE - MACHINE HOUSE, C VISUALLY NOTE SPOOLING OF WIRE CONDITION. OK CHECK OIL LEVEL IN HYDRAULIC S CHECK ALL INSTRUMENTS FOR FUNC CHECK ALL INSTRUMENTS FOR FUNC MAKE OPERATIONAL CHECK OF CRAN VISUALLY INSPECT CONDITION OF DISCREPANCIES. OK CLEAN ALL DIRTY WINDOWS ON CRA CLEAN ALL DIRTY WINDOWS ON CRA CHECK OIL LEVEL. ACC CHECK HYDRAULIC STARTER ACCHECK OIL LEVEL. ACC CHECK OIL LEVEL. ACC CHECK OIL LEVEL. ACC CHECK OIL LEVEL. ACC CHECK CODLANT LEVEL. OK	ABS, ETC., IF NEEDED. CHAN ROPE ON DRUMS, REPORT ABNORMAL SUMP TANK FOR SPREADER. OK TIONAL OPERATION. OK LADDERS AND SAFETY RAILS, REPORT NNE. CLAAN 1641 FLUID LEVEL. OK LADE LADE		
			e to the second s		

Fxhibit 18 PREVENTIVE MAINTENANCE INSTRUCTIONS PMI #: 102185 CHAIN->802185 \* JDB TITLE: HITACHI ELECTRIC 2400 HOUR SERVICE PG 1 DESCRIPTION BAD COMMENTS 10375.3 -1. HOUR METER . I ſ ł M. MEGGER D.BRUSHES/HLDRS 2. LIGHTS N.WIPE INTER. E.DRUM BRK ADJMT 1/ ~A.WORK FLOODS [ J5. GANTRY BELLS-2 1 F.BAND BRK THRST L On 1/16 -B. WALKWAY 16. TROLLEY MOTOR 1 G. GREASE LEAKAGE [ -C.MACHINE HOUSE [ 1 A.DIRT-VENT-AIR F H.OVERSPD SWITCH [ D.CAB ť 1 8.MOIST HEATERS 1 I.LINING & DRUM -E.AIRCRAFT 1 1 C.DRUM BRK ADJ J.MEGGER F.BOOM DOG 1 1 D.BRUSHES/HLDRS. K.WIPE INTER. 3- M G SET-3 E.COUPLINGS 19. L/SINTERNALLY -A.DIRT A.HOIST OVERHOIST  $\mathcal{T}^{\mathcal{T}^{\mathcal{T}}}$ **آ** آ F.GREASE LEAKAGET B.HOIST GEARED-4 147. -B.OVERHEATING E 1 G.FANS & MOTOR -11 NOTE - Need some, start up shect's, And So some 12×16×1 Hoist FixTers on crane. -C.MOUNTING BOLTST H.FAN FILTER 1 C. TRLLY GEARED-6 ( D. GREASE LEAKAGET 1 ILUBE BEARINGS [ Z.BOOM UPPR STOP 11 -E.BRUSHES/HLDRS [ J.SOLTS E.BOOM GEARED-4 3 £ P\_\_\_\_F.COUPLINGS £ 1 K.LINING & DRUM\_I- 1 F.BOOM DOG -G.MOIST HTR. 1 L.MEGGER 11 G.TRIM-MOTOR-2 -H.LUBE BEARING - ť 1 M.WIPE INTER. H.RAIL PIN-2 -1.MEGGER [ 17. GANTRY MOTORS-8-I.RAIL CLAMPS-4 17. Empist Henter (Riplace) Missing all motar effective Excepte # 5-41  $\sim$  J.WIPE INTER. J A.DIRT ILI J.SHEAVE FRAME-2 K.COMMUTATOR 1 M. BLOPER PROBLEMS I VIO. CONTROL CENTER MOIST HEATERS IVI 4. HOIST MOTOR-2 A.DIRT-VENT-AL A.MOIST HEATERS I D.BRUSHES/HLDRS I VIAM WIPE & VACUM claned & chedded ok 1/16 \$-1.M. . K.BRAKES ADJUST I MY' B.OVERHEATING B.DRUM BRK ADJ E. C.DIRT-VENT-AIR [ V F. BRAKE CONTACTSE C.MOIST HEATERS D.COUPLINGS & WIRES/CONNECTSI// D.LOOSE PARTS E A - E. BRUSHES/HLDRS I A. INTERNAL J-BXSI (1 E.LIGHTS F. OVERSPD SWITCHI X.CONDUITS rИ F. TRANSFORMER G. GREASE LEAKAGET J.MEGGER 104 G.FANS PANEL - H.FANS & MOTOR IMGK.WIPE INTER. F 141 H.FANS REGULATOR [ 18. BOOM MOTOR J.FAN FILTER r I.CONNECTIONS ſ J.LUBE BEARING £ 1 A.DIRT-VENT-AIR [ J.OPEN CONTACTORS K.LINING & DRUMSE 1 B.MOIST HEATERS [ 1 AND RELAYS -L.BOLTS E 1 C.COUPLINGS I N -Port of Sc. the

	Exhibit 18 (conti	inued) ACCOUNTING OR FILE C
	PREVENTIVE MAINTENANCE	INSTRUCTIONS
PMI #: 102185 CHAIN->802185 CHAIN->802195	* JOB TITLE: HITACHI ELECTR	RIC 2400 HOUR SERVICE PG 2
DESCRIPTION		OK BAD COMMENTS
B.BOOM LA F.HAND HLD	[ 14 D.J-BDX-INT. [ 123.BDOM LATCH [ 1 A.THRUSTOR [ 1 B.J-BXS/CONDUIT HT I J24.4160 SWITCHES IN ELAYI MACHING HOUSE TESTI J A.REMOVE ALBRI I B.CLEAN I J C.TIGHTEN CONN. SE I J25.RAIL CLAMPS-4 N I J A.SOLENDIDS CLEANI B.J-BXS, INTER. ERN. I J C.CONDUITS I J26.J-BOXES INTER. ST I I A.TRUCKS I I TCHESI J ANEL Y I I I I ANEL Y I I I I ALIBRI I	
		an a

ACCOUNTING OR FILE COPY Exhibit 19 REPORT NUMBER: PMO530-01 PORT OF SEATTLE JOB NUMBER: 102185 DATE-TIME RUN: 01/14/83 - 00:12 PREVENTIVE MAINTENANCE SYSTEM DIRECT INQUIRIES FOR .... PREVENTIVE MAINTENANCE SERVICE ORDER COST CENTER: 0000157 EQUIPMENT-----382-3588 ACCOUNT NO: 000007815 BUILDINGS-----382-3577 REQUESTED BY: DATE: 01/14/83 DUE DATE: 02/13/83 SERVICE REQUIRED: PERFORM PM JOB 102185 ITEM ITEM ITEM LOCATION DESC NO. TYPE FREQUENCY CRAFT 370 CRAN 039  $\mathbf{01}$ 2400 U CRANE ELECTRICIANS HITACHI ELECTRIC CONTAINER CRANE 2400 HOUR SERVICE METER READING 10345 \* \* \* \* \* \* \* \* \* \* \* MATER1ALS LABOR \* \* \* \* \* \* \* \* \* \* \* \* ART1CLE HOURS \*0)"Y \*N(). COST DESCRIPTION OF WORK ACCOMP. PRF O 5 hrs ALFORD 1-16-83 Hoderson/ Anders **E** 5 DiDI ANDERSON Hrs Kes matton -20-82 ic hr.S. 1/-2283 Anderson PoyThices 6 hrs Koutsen Yones 1/22/-83 1/24/83 Adderson/ALFORD-5 hrs. 1/25/83 ALFOXDI AnDecson TOTAL LABOR: TOTAL MATERIAL: whrs 1-27-83 almod - Ballie SERVICE MEN 1-28-83 allod - 300 FOREMAN: DATE: SUPERVISOR: REF. DISCREPANCY M90:

#### - 41 -Exhibit 20

# CONTAINER CRANE START-UP AND SHUT-DOWN LOG

LOCATION	JOB TITLE	1	CRAFT	
1-46	_ tiles	et.	Elect	- 
VESSEL NAME	VOYAG	E NO. START-UP DA		
Tres.		1/28/	83 #4/	
STARTING TIME	HOUR	METER 6242.8	WATT METER DE 23-	• • · · · · · · · · · · · · · · · · · ·
PROCEDURAL ST			COMMENTS	
1. Start-up motor	generator set.			
& Energize motor	controls.			
Check electric to all crane m	al system for control otions.	power		
4. Make operation	al check of crane.			
5. Are crane capa and visible to	city and speed charts operator.	posted		
	rnings and operation cab and machine house			
SHUT DOWN TIME		METER 269.5	WATT METER	
1. Are crane lado in good repair	ers and hand safety r			
•	s and pin anchors sec	ure		
	power from crane and r-generator set.			
result of this	rs needed on crane as inspection.		, ,	
REM	ARKS BEAM	ocr h. +	e out	
Mh -				
		<u></u>	Signature of Craftsman	
	REPORT ANY INDIC.	ATION OF OPERATION		
120-152		NT TO YOUR SUPERVI	coni	9/18/81

	MAKE YEAR	PARTS	NUMBER	MISCELLANEOUS
VEHICLE	MODEL	FILTERS		
	SER. NO.	OIL		
	МАКЕ ТҮРЕ			
ENGINE	MODEL	FUEL		
	SER. NO.			
	MAKE	AIR		
TRANS	MODEL			
	SER. NO.	TRANS		
DRIVE AXLE	МАКЕ	HYDRAULIC		
	MODEL	BEARINGS		
STEER AXLE	MAKE			
	MODEL			
	WEIGHT			
GENERAL	LENGTH			
INFORMATION	HEIGHT			
	WIDTH	INJECTORS		
		SPARK PLUGS		
PARTS	NUMBER	COND.		
V-BELTS		POINTS		
		CAPS		· · · · · · · · · · · · · · · · · · ·
· · · · · · · · · · · · · · · · · · ·				
	· · · · · · · · · · · · · · · · · · ·			
U-JOINTS				
KING PINS				
U-HOSE				
L-HOSE			•	

- 42 -

#### <u>Exhibit 21</u> EQUIPMENT (--- TA AND PARTS

		Exhibit 22	
	CAPACITI	ES AND OTHE	R DATA
	MAKE		L SIZE
ENGINE	MODEL	TIRES	LL.
LINGINE	SERIAL NO.		ar size ▼
	OIL CAPACITY (QTS.)		W PRESSURE (LBS.)
COOLING	CAPACITY (QTS.)	BATTERIES	TYPE CAPACITY (AMP-HRS.)
	MAKE		MAKE
MAIN TRANSMISSION	MODEL	AUXILIARY TRANSMISSION	MODEL
	CAPACITY (PTS.)		CAPACITY (PTS.)
,			MAKE
DIFFERENTIAL		CARGO BODY OR TANK	MODEL
			CAPACITY Ibs. or gols.
			· · · · · · · · · · · · · · · · · · ·
		1	

- 43 -

	MOUNTED	EQUIPMEN	т		
 MAKE			MAKE		
SIZE	MODEL		SIZE	MODEL	
 MAKE	· · · · · · · · · · · · · · · · · · ·		MAKE		
 SIZE	MODEL		SIZE	MODEL	
		-			

Exhibit 23

LUBRICATION RECOMMENDATIONS									
PART	LUBRI	SERVICE INTERVAL							
	SUMMER	WINTER	MILES OR DAYS						
ENGINE CRANKCASE									
TRANSMISSION	,,,,,,								
DIFFERENTIAL									
WHEEL BEARINGS									
CHASSIS FITTINGS									
			· · · · · · · · · · · · · · · · · · ·						

### - 44 -

## Exhibit 24 VEHICLE HISTORY

VEHICLE IDENT. N

NOTE REPLACEMENT OR REPAIR OF MAJOR COMPONENTS

MILEAGE	DATE	MILEAGE	DATE	MILEAGE	DATE	MILEAGE	DATE
					1		
							1
					1		1
		•					
							1
							<u> </u>
					[		
1							
1				<u> </u>			
				<u> </u>			
		· · · · · · · · · · · · · · · · · · ·					

